

Strength of Garda Fleet, broken down by Division & District as at 31/05/20

Division / District			Cars		Vans	Motorcycles	4 x 4	Others	Total
_		rked	Unmarked	Total	Total	Total	Total	Total	
BAILIEBORO	otal 8	352 6	1,326 6	2,178 12	501 3	115 0	82 0	52 0	2,928 15
CARRICKMACROSS		5	4	9	3	0	1		13
CAVAN		13	4	17	2	Ĭ	Ö	Ŏ	20
MONAGHAN		6	5	11	6	1	0	1	19
CAVAN-MONAGHAN		30	19	49	14	2	1	1	67
ENNIS Kilrush		12 5	15 4	27 9	11 3	2 0	0 1	0	40 13
CLARE		ว 17	19	36	14	2	1	0	53
ANGELSEA STREET		14	43	57	15	6	2	1	81
GURRANABRAHER		5	5	10	1	Ĭ	0	1 1	13
MAYFIELD		4	5	9	3	1	0	4	17
TOGHER		9	6	15	1	0	0	1	17
CORK CITY		32	59	91	20	8	2	7	128
FERMOY MALLOW		10 8	6 6	16 14	3 3	0	0	0	19 17
MIDLETON		6	6	12	7	l ĭ	Ö	l ő	20
CORK NORTH		24	18	42	13	1	0	0	56
BANDON		11	9	20	7	1	0	1	29
BANTRY		3	2	5	3	0	1	0	9
CLONAKILTY MACROOM		5	3	8	1	0	0	0	9
CORK WEST		12 31	3 17	15 48	13	0	3	1 2	20 67
BLACKROCK-W		14	11	25	2	0	1	0	28
DUNLAOGHAIRE-F		18	12	30	9	١	0	1	40
DMR EAST		32	23	55	11	Ö	1	1	68
BALBRIGGAN-Y		6	5	11	1	0	0	0	12
BALLYMUN		12	21	33	6	0	1	1	41
COOLOCK-R		7	16	23	3	0	0	0	26
RAHENY-J DMR NORTH		10 35	9 51	19 86	3 13	0	0	0	22 101
BRIDEWELL		5	3	8	2	0	0	0	10
FITZGIBBON STREET		7	9	16	5	١ ٥	2	l ŏ	23
STORE STREET		11	18	29	5	0	1	1	36
DMR NORTH CENTRAL		23	30	53	12	0	3	1	69
CRUMLIN-G		8	10	18	8	0	0	0	26
TALLAGHT-M TERENURE-P		13 8	17 6	30 14	6 2	0	1	0	37 17
DMR SOUTH		o 29	33	62	16	0	1 2	0	80
DONNYBROOK-E		6	8	14	6	0	0	0	20
KEVIN STREET-A		10	20	30	4	l ŏ	Ŏ	1 1	35
PEARSE STREET-B		5	7	12	4	0	0	0	16
DMR SOUTH CENTRAL		21	35	56	14	0	0	1	71
DMR TRAFFIC-DUBLIN CASTLE		14	7	21	2	49	3	0	75
DMR TRAFFIC		14	7	21	2	49	3	0	75
BLANCHARDSTOWN-K CLONDALKIN-L		16 7	22 15	38 22	7 4	0	0	1 0	46 26
LUCAN-Q		5	9	14	3	١	0	5	20
DMR WEST		28	46	74	14	Ö	0	6	94
BALLYSHANNON		11	5	16	2	0	0	1	19
BUNCRANA		6	3	9	1	2	0	0	12
LETTERKENNY Milford		10	11	21	6	1	0	0	28
DONEGAL		6 33	20	7 53	3 12	0 3	1	0	11 70
BALLINASLOE		4	20	6	1	0	0	0	7
CLIFDEN		5	1 1	6	2		0	0	8
GALWAY		19	28	47	16	4	1	1	69
LOUGHREA		7	3	10	3	0	0	0	13
SALTHILL Tuam		7	1 1	8	2 2	0	0	0	10
GALWAY		8 50	3 38	11 88	26	6	0	0	15 122



KILLARNEY LISTOWEL TRALEE	7 8	5 1	12	3	0	0	0	15
	I 8	1 1					_	
	يندا	-	9	2	0	0	0	11
KERRY	14 29	10 16	24 45	6 11	3	1	1	35 61
			•	i	i			-
KILDARE LEIXLIP	11 6	7 5	18 11	4 4	0	0	1 0	23 15
NAAS	9	5	14	6	1 1	1	0	22
KILDARE	26	17	43	14	1	1	1	60
CARLOW	10	5	15	6	1	1	0	23
KILKENNY	1 17	16	33	8	Ιό	i	1	43
THOMASTOWN	5	13	18	6	0	0	0	24
KILKENNY/CARLOW	32	34	66	20	1	2	1	90
BIRR	4	2	6	1	0	0	0	7
PORTLAOISE	12	15	27	7	3	1	2	40
TULLAMORE	8	5	13	3	0	0	0	16
LAOIS-OFFALY	24	22	46	11	3	1	2	63
BRUFF	4	1	5	3	0	0	0	8
HENRY STREET LIMERICK	17	25	42	10	3	1	0	56
NEWCASTLEWEST ROXBORO ROAD	9 6	2	11	2	0	0	0	13 15
LIMERICK	36	3 31	9 67	4 19	0 3	0	2	92
ARDEE	i			i		-		i
DROGHEDA	3 10	2 8	5 18	3 1	0 2	0	0 1	8 23
DUNDALK	18	9	27	6	0	0	0	33
LOUTH	31	19	50	10	2	1	1	64
BALLINA	5	2	7	4	0	0	0	11
BELMULLET	3	0	3	1	0	1	0	5
CASTLEBAR	5	5	10	3	1	Ô	1	15
CLAREMORRIS	13	4	17	3	0	0	0	20
WESTPORT	4	1	5	2	0	0	0	7
MAYO	30	12	42	13	1	1	1	58
ASHBOURNE	10	7	17	4	1	1	0	23
KELLS	5	2	7	2	0	0	0	9
NAVAN TRIM	6 7	7 3	13	5	0	0	0	18 11
MEATH	28	19	10 47	1 12	0	0	0	61
CASTLEREA	i i	6	12	i				19
GRANARD	6 2	2	4	4 2	0	0	3 0	6
LONGFORD	8	5	13	2	l ĭ	Ö	Ö	16
ROSCOMMON	7	5	12	5	2	Ö	Ö	19
ROSCOMMON-LONGFORD	23	18	41	13	3	0	3	60
BALLYMOTE	5	2	7	2	0	0	0	9
LEITRIM	10	4	14	4	1	1	0	20
SLIGO	9	7	16	6	1	0	0	23
SLIGO-LEITRIM	24	13	37	12	2	1	0	52
CAHIR	13	4	17	2	0	0	0	19
CLONMEL	3	4	7	3	0	0	0	10
NENAGH THURLES	5	3	8	2	0	1	0	11
TIPPERARY	8 3	11 2	19 5	5 2	2 0	2 0	0	28 7
TIPPERARY	32	24	56	14	2	3	0	75
DUNGARVAN	1	i	i	í	0			16
TRAMORE	10 5	3 3	13 8	2 2	1 1	1 1	0	10
WATERFORD	16	11	27	11	2	1	1	42
WATERFORD	31	17	48	15	3	3	1	70
ATHLONE	9	3	12	2	1	1	0	16
MULLINGAR	19	26	45	13	2	0	1	61
WESTMEATH	28	29	57	15	3	1	1	77
ENNISCORTHY	15	8	23	2	1	1	0	27
NEW ROSS	5	3	8	2	0	0	0	10
WEXFORD	10	10	20	6	0	1	0	27
WEXFORD	30	21	51	10	1	2	0	64
BALTINGLASS	7	3	10	3	0	1	0	14
BRAY	12	10	22	4	1	1	0	28
WICKLOW WICKLOW	7	7	14	4	0	4	1	23
WICKLOW	26	20	46	11	1	6	1	65 793
NATIONAL & HEADQUARTERS UNITS	23	597	620	107	13	38	15	

Following a full Fleet Category Review undertaken on August 9th 2019, 1 vehicle listed as 'Others' was reclassified as 'Vans' & 127 vehicles listed as 'Others' and 27 vehicles listed as '4x4' were reclassified as 'Cars'.



-	_	_	_	_	_	_	_	_
GARDA HEADQUARTERS	0	2	2	0	0	0	0	2
GARDA HEADQUARTERS	0	2	2	0	0	0	0	2

Vehicles Removed from Fleet from 01/01/20 to 31/05/20 by Type as at 31/05/20

Total
January 2020
February 2020
March 2020
April 2020
May 2020

	Cars			Motorcycles	4 x 4	Others	Total
Marked	Marked Unmarked Tota		Total	Total	Total	Total	Total
39	44	83	13	1	0	2	99
2	14	16	0	1	0	1	18
1	3	4	1	0	0	0	5
13	6	19	2	0	0	1	22
12	12	24	0	0	0	0	24
11	9	20	10	0	0	0	30

Vehicles Assigned to Fleet from 01/01/20 to 31/05/20 by Type as at 31/05/20

Total
January 2020
February 2020

March 2020

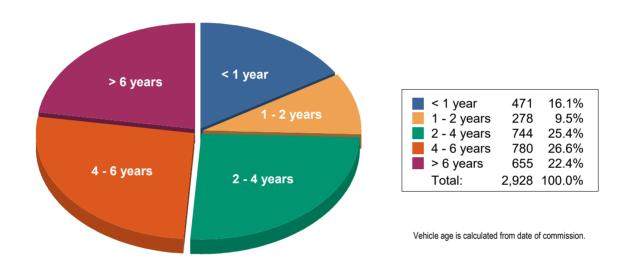
April 2020 May 2020

		Cars		Vans	Motorcycles	4 x 4	Others	Total
	Marked	Unmarked	Total	Total	Total	Total	Total	Total
ı	87	130	217	14	0	1	1	233
		36	36	10	0	0	0	46
	13	13	26	2	0	1	0	29
	29	10	39	1	0	0	1	41
	25	25	50	0	0	0	0	50
	20	46	66	1	0	0	0	67



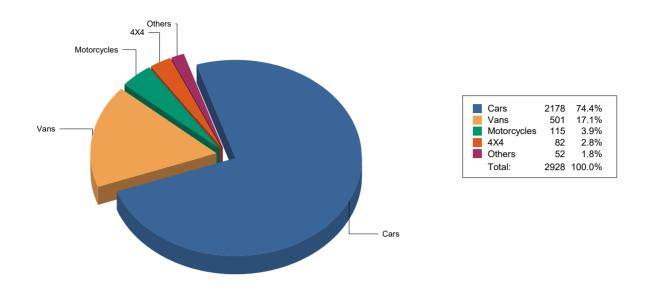
Strength of Garda Fleet, broken down by Age as at 31/05/20

	Cars	Vans	Motorcycles	4 x 4	Others	Total	% of Total
Total	2,178	501	115	82	52	2,928	100%
< 1 year	411	46	0	12	2	471	16%
1 - 2 years	207	58	1	1	11	278	9%
2 - 4 years	488	159	45	34	18	744	25%
4 - 6 years	617	116	25	9	13	780	27%
> 6 years	455	122	44	26	8	655	22%

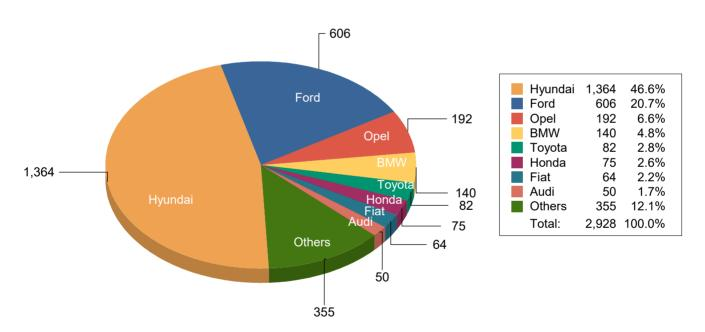




Strength of Garda Fleet, broken down by Type as at 31/05/20



Strength of Garda Fleet, broken down by Make as at 31/05/20



J03 Garda Fleet Mamnagement Report V3 20-09-19